


CLEA WALL 2.0

181584B5

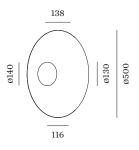


PROJECT			
ТҮРЕ			
NOTES			
QUANTITY			
DATE			





Round shape wall surface mounted luminaire with diffuse light; aluminium base in White Matt wet painted; matt texture; aluminium shade; surface Black Matt wet painted; matt texture; n.a.; white opal glass handblown; with COB (Chip on Board) technology for maximum efficiency; phase-cut dim; light colour 3000 K; binning initial MacAdam ≤ 2 SDCM; CRI ≥ 90 ; CRI (Colour Rendering Index) ≥ 90 ; degree of protection IP20; Class 1; driver included; light source replaceable by Wever & Ducré or by a professional with explicit authorization; control gear replaceable by end-user;



GENERAL

Wall
Surface
Black Matt
n.a. ^a
IP20
Interior
305 lm
CIE flux code: 15 40 69 50 100

LED

 $\frac{3000 \text{ K}}{\text{CRI} \ge 90}$ $\frac{180 / 50000 \text{ h}}{\text{initial MacAdam} \le 2 \text{ SDCM}}$

OPTICAL

Opal

ELECTRICAL

phase-cut dim	
220 - 240 V	
system 10.1 W	
Class 1	

PHYSICAL

diameter 500 mm	
height 138 mm	
1.31 kg	

^a Colour may deviate slightly due to production conditions.

['181584B5'] The technical data represent rated values for an ambient temperature of 25°C. The data values for the luminous flux are initially subject to a tolerance of +/- 10%, those for the electrical connected load are initially subject to a tolerance of +/- 10%, and those for the colour temperature are initially subject to a tolerance of +/- 150 K. No liability is assumed for typographical or printing errors. The general terms and conditions of Wever & Ducré BV apply.

© Wever & Ducré BV · Spinnerijstraat 99/21 · 8500 Kortrijk · Belgium · www.weverducre.com



Maintenance Factor

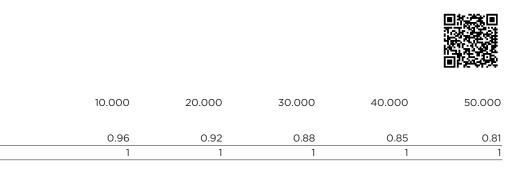
Operating Time [h]

LLMF

LSF

CLEA WALL 2.0

181584B5



LMF ^a	Luminaire Maintenance Factor	LSF	Lamp Survival Factor	
MF	Maintenance Factor	LLMF	Lamp Lumens Maintenance Factor	
MF	LMF × RSMF × LLMF × LSF	RSMF ^a	Room Surface Maintenance Factor	

^aAccording to "CIE 97, Maintenance of indoor electric lighting systems", 2005, ISBN 3-900-734-34-8. The values must be determined by the planner.

['181584B5'] The technical data represent rated values for an ambient temperature of 25°C. The data values for the luminous flux are initially subject to a tolerance of +/- 10%, those for the electrical connected load are initially subject to a tolerance of +/- 10%, and those for the colour temperature are initially subject to a tolerance of +/- 150 K. No liability is assumed for typographical or printing errors. The general terms and conditions of Wever & Ducré BV apply.